

Continental Earthmover Tyres We move the earth

Our Tyre Portfolio for the Earthmoving Industry

We are a global leader in tyre manufacturing. We design, develop, and produce a wide range of superior products for almost every form of mobility. From high-performance bicycles, to high-horsepower specialty mining equipment, we have a solution for almost every need.

But tyres make up less than 30% of our business, because we are far more than an "ordinary" tyre manufacturer. As a leading supplier of brake systems, instrumentation, vehicle electronics, and infotainment solutions, as well as systems and components for power trains and chassis, tyres, and technical elastomers, we enhance driving safety and efficiency. In short, we see ourselves as the experts for driving performance.

This customer-focused approach is the driver behind our production of cross-ply, radial, and solid tyres. This enables us to offer tyres that exactly match the needs and demands of our customers.

Our Earthmoving tyre range is specifically designed for application in the very harsh conditions of surface and underground mining as well as quarries and construction sites. Our Earthmoving tyres are made to meet the highest level of performance, safety, and durability for every application, even in the harshest of conditions. We're sure that you will find the perfect tyre to meet your individual needs within this brochure.

ContiEarth™ Our Construction Solutions

17



ContiEarth™ EM-Master

ADTs, loaders, and dozers are used for transporting large quantities of bulk or aggregate material in extreme conditions ranging from soft and muddy soil to gravelly and rocky terrain in construction or mining sites. Durability, excellent traction, and superior resistance to rock cutting and heat generation are essential to operate in these extreme conditions.

Our EM-Master is customised for these specific demands. The tyre is available in two versions with different tyre tread designs. Our EM-Master E3/L3 features a normal tread depth and wide spacing between the blocks. This results in excellent self-cleaning characteristics, good traction, and maneuverability even in muddy terrain. Our Conti EM-Master E4/L4 provides a smaller spacing between the blocks offering smooth running on hard surfaces. The deep tread depth results in a high protection against cuts and object penetrations.

ContiEarth[™] EM-Master E3/L3

| Article | Dimension | TRA | Туре |
|---------|-----------|-------|------|
| 1270517 | 20.5R25 | E3/L3 | TL |
| 1270516 | 23.5R25 | E3/L3 | TL |
| 1270515 | 26.5R25 | E3/L3 | TL |
| 1270514 | 29.5R25 | E3/L3 | TL |


ContiEarth™ EM-Master E4/L4

| Article | Dimension | TRA | Туре |
|---------|-----------|-------|------|
| 1270508 | 23.5R25 | E4/L4 | TL |
| 1270506 | 26.5R25 | E4/L4 | TL |
| 1270468 | 29.5R25 | E4/L4 | TL |

All EM-Master tyres are equipped with sensors ex factory.



ContiEarth[™] EM-MasterE3/L3



Wide space between blocks

Outstanding selfcleaningabilities


Low heat build-up



Five-edged block design

Many gripping edges for powerful traction on soft and muddy terrain

ContiEarth™ EM-MasterE4/L4



Narrow space between blocks High tread wear volume More service life



Deep tread

High carcass protection against cuts and damage by foreign objects

ContiEarth[™] RDT-Master

designed for Rigid Dump Trucks.

ContiEarth™ RDT-Master

Rigid dump trucks are built to haul heavy loads over long distances in rough terrain. In these severe applications tyres have to offer high stability and good traction even at higher speeds. In addition, the tyres need to be extremely resistant to cut and tear. Our RDT-Master is the perfect fit for transporting extra-heavy loads in adverse conditions. The special tread design with a deep tread depth and a wide and flat tread radius offers a high loading capacity, excellent wear picture and good self-cleaning characteristics. The angled edges and the open shoulder design allow high lateral stability leading to better driving behaviour even in demanding cornering applications.

Our RDT-Master is available in two different compound concepts:

Cut resistant (CR)

Our new compound is designed for operations on aggressive terrain where resistance to cut and chip are predominantely required. In operations with shorter load cycles and rated speeds this compound offers an excellent wear resistance for an extra long mileage.

Standard (ST)

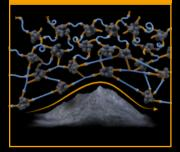
A well balanced intermediate compound which covers longer load cycles than its cut resistant counterpart while still offering a good abrasion resistance and thus overall operating hour performance.

| Article | Dimension | TRA | Туре | Compound |
|---------|-----------|-----|------|----------|
| 1270474 | 18.00R33 | E4 | TL | ST |
| 1270475 | 21.00R33 | E4 | TL | ST |
| 1270476 | 24.00R35 | E4 | TL | ST |
| 1270481 | 18.00R33 | E4 | TL | CR |
| 1270482 | 21.00R33 | E4 | TL | CR |
| 1270483 | 24.00R35 | E4 | TL | CR |

All RDT-Master tyres are equipped with sensors ex factory.



Now available



Cut resistant compound

Polymer meshing system flexes over rough surface and obstacles keeping its structure after pressure release.


Extraordinary resistance to surface stress.

General RDT-Master Features (ST and CR)




Deep tread

High carcass protection against cuts and damage by foreign objects



Open shoulder design Perfect self-cleaning abilities Enhanced traction



Wide tread with flat radius
Maximum traction

ContiMine[™] Our Underground Mining Solutions 100



Continental DumperMaster

designed and developed for Articulated Dump Trucks.



Continental DumperMaster

Mine Trucks for underground mining and tunneling applications are mainly used for transporting ore to a conveyor belt or directly to the surface. Transport distances as well as the grades depend very much on the mine layout. To be most efficient in transporting ore, the machines with tramming capacities of 20 to 60 metric tons need tyres with low heat build-up to travel longer distances at higher average speeds. We have developed a dedicated tyre for underground Dump Trucks with a unique construction and pattern design. The All Steel Radial technology of our DumperMaster with a carcass construction with ratings of up to four stars combines low heat build-up and extremely high load-carrying capacity, which means efficiency in hauling material within the mine.

| Article | Dimension | TRA | Туре | SR |
|---------|-----------|-----|------|----|
| 1270453 | 26.5R25 | E4 | TL | 4* |
| 1270454 | 29.5R25 | E4 | TL | 4* |
| 1270455 | 35/65R33 | E4 | TL | 4* |

All DumperMaster tyres are equipped with sensors ex factory.



Tread lug design

Closed centre blocks for maximum protection against penetration of the crown

Wide footprint for long service life and comfortable ride

Chunky tread lugs for high stability



Tread groove design

High self-cleaning ability and good traction in muddy and loose ground conditions

Groove spacing for minimised stone trapping and reduced rock penetrations, tearing, or cutting



All steel radial technology

Carcass construction allows for high inflation pressure resulting in high load capacity

Wide bead construction for optimised rim fit and drive torque transmission ontinenta)

ContiCutCompress Safety in every situation

Our V.ply technology is partly based on a sharper angle of the carcass layers compared to conventional x-ply tyres. This sharper angle reduces the friction between the tyre components, which means less heat build-up and therefore lower tyre rolling resistance and lower fuel consumption of the machine. The sharper angle of the carcass layers also means that the tread rubber gets slightly compressed, which is a major advantage in rough applications like underground mines where freshly blasted rocks are a constant danger to tyres. The tread cuts that these rocks generate are very hard to avoid but the growth of these cuts can be reduced by the compressed tread rubber. ContiCutCompress cannot eliminate the risk of tyre damages but certainly reduces the growth of tread cuts and therefore improves the tyre performance.

If you had to design the perfect tyre, the goal would be something like this: "Unrivaled traction on wet and dry surfaces, in searing hot and freezing cold conditions. Zero wear, extreme stability, and a comfortably soft ride on any surface. And best of all - the costs would be next to nothing." Although this exaggerated scenario is still a long way off, our V.ply technology is in fact a huge leap forward in the quest for the perfect tyre. Our V.ply construction was inspired by racing tyre technology and executed through the extensive use of 3D modeling and the our research and development know-how. It was also extensively field-tested in real-life conditions. V.ply technology combines the best of cross-ply technology and radial technology by integrating an innovative weaving pattern of multiple cords arranged at specially designed angles.

The breaker layers

Up to four V.ply breaker layers not only provide additional rigidity to the tread area, but they also function as an excellent bonding element between the outer rubber tread and inner polymer structure.

The V.ply pattern

Up to 20 layers of high-resistance polymer fibre are aligned in a specially angled V-pattern. This unique technology is inspired by racing tyre design and means less inner movement for low rolling resistance.

The strengthened sidewalls

The V.ply technology allows for the design of exceptionally strong sidewalls. They provide low deflection for high damping, excellent driving stability, and nearly unmatched protection against damage.

The profiled inner bead

In contrast to beads with a single round wire, the V.ply design is based on up to three bead wire bundles. The result is a wide bead, which provides even load distribution and perfect rim fit.



Continental ScoopMaster

designed and developed for Loaders.

Continental ScoopMaster

Loaders or Scoops transport heavy loads of orebodies at low speeds over a relatively short distance to dump trucks or conveyor belts. They often face freshly blasted, sharp rocks in wet and abrasive conditions. Durability, traction, and even wear are the most important tyre features.

Our ScoopMaster was developed to last in this extremely harsh underground mining environment. Premium quality tread and sidewall rubber compounds provide maximum resistance to rock cutting, penetrations, and tearing. The special V.ply construction in combination with the carcass rubber compound provides high carcass strength, excellent flex fatigue, and sidewall damage resistance.

| Article | Dimension | TRA | Туре | PR |
|---------|-----------|-----|------|----|
| 1230067 | 12.00-20 | L5S | TT | 20 |
| 1230068 | 12.00-24 | L5S | TT | 20 |
| 1230069 | 14.00-24 | L5S | TT | 20 |
| 1270459 | 17.5-25 | L5S | TL | 20 |
| 1270460 | 18.00-25 | L5S | TL | 32 |
| 1270443 | 20.5-25 | L5S | TL | 24 |
| 1270445 | 23.5-25 | L5S | TL | 32 |
| 1270458 | 26.5-25 | L5S | TL | 36 |
| 1270444 | 29.5-25 | L5S | TL | 40 |
| 1270456 | 29.5-29 | L5S | TL | 40 |
| 1270457 | 35/65-33 | L5S | TL | 48 |





Smooth extra deep tread design

Maximum casing protection against punctures and impacts

Wide contact area for reduced slippage, good traction, and even wear

High wear volume for optimum mileage performance



Sidewall protection rib

Additional cut-resistant rubber rib to protect casing in sidewall area where sharp rocks can damage the tyre

Cut-resistant rubber compound for sidewall protection

Tread wear indicator (TWI)

Designed for easy and fast tread depth measurement

TWI shape prevents stone catching and carcass penetration onlinental

Continental DrillMaster

designed and developed for Drill Rigs, Scaling Rigs, and Bolting Drill Rigs.

Continental DrillMaster

Specialised machines like Drill Rigs, Scalers, or Bolters are required for blast hole drilling in order to prepare for detonation, removal of loose rock after blasting, or the installation of rock bolts to support the roof. To drill blast holes as economically as possible, Drill Rigs cover rock cross sections of a hundred square meters and more. Therefore, the Drills use up to four booms, which result in very high tyre loads when moving. High cutting resistance, good traction, and stability are essential for tyres used in these applications.

Our DrillMaster with its V.ply construction is the perfect choice: a highly cut-resistant rubber compound protects the carcass during operation in freshly blasted rocks. The tyre carcass is designed to stand heavy loads. The innovative zigzag tyre tread design offers the maximum amount of gripping edges in all directions to manage steep inclination and declination with tight cornering safely.

| Article | Dimension | TRA | Туре | PR |
|---------|-----------|-----|------|----|
| 1230062 | 8.25-15 | L4 | TT | 24 |
| 1230059 | 10.00-15 | L4 | TT | 24 |
| 1230064 | 9.00-20 | L4 | TT | 20 |
| 1270447 | 12.00-20 | L4 | TL | 28 |
| 1270449 | 12.00-24 | L4 | TL | 28 |
| 1230066 | 14.00-24 | L4 | TT | 30 |
| 1270451 | 16.00-25 | L4 | TL | 34 |





Tread lug design

Zigzag design with multiple edges for maximum traction in circumferential and lateral direction

Connected tread block for increased stability especially during tight downhill cornering



Tread groove design

Round shaped tread groove to reduce stone trapping

Extensive sea ratio of tread for high amount of gripping edges



V.ply construction

High load capability due to carcass construction

Low heat build-up when driving long distances

On

15121

Continental UndergroundMaster

designed and developed for Shuttle Cars, Face Haulers, Scoops, and Coal Loaders.



Continental UndergroundMaster

Shuttle Cars, Scoops, and Face Haulers are mainly used in soft rock applications like coal mines for mineral extraction and transport. The loose underfoot conditions require tyres with outstanding traction to move material as efficiently as possible. The travel distance can be quite long, which increases the temperature in the tyre. Outstanding durability, traction, and mileage are must-haves for tyres used in room-and-pillar applications.

Our UndergroundMaster with V.ply technology offers an extremely high carcass strength. The tread lug design guarantees a great performance and a good grip. Its reverse outer block direction improves lateral stability and driving accuracy, ensuring safe cornering even on loose soil. An optimised tread width reduces tread block damages in room-and-pillar applications. Multiple tread edges offer maximum traction in turning maneuvers in all directions.

| Article | Dimension | TRA | Туре | PR |
|---------|-----------|-----|------|----|
| 1270470 | 32x15-15 | L3 | TL | 28 |
| 1270469 | 35x15-15 | L3 | TL | 32 |
| 1270466 | 38x16-15 | L3 | TL | 32 |
| 1270467 | 14.00-20 | L3 | TL | 32 |
| 1270471 | 44x18-20 | L3 | TL | 36 |
| 1270472 | 50x20-20 | L3 | TL | 36 |
| 1270473 | 17.5-25 | L3 | TL | 24 |





Tread lug design


Reverse block direction for reduced lateral drifting when cornering

Multiple tread edges for maximum traction in circumferential and lateral direction



Tread width

Reduced block damage due to optimised tread width especially when cornering in room-and-pillar applications



V.ply construction

High load capability due to carcass construction

Low heat build-up when driving long distances

Children

All our radial earthmoving tyres are equipped with our intelligent tyre sensor that provides data in real time to ensure optimal tyre pressure and temperature


2



Intelligent Earthmoving Benefits of digital tyre monitoring

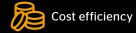
When transporting heavy loads on rough terrain, the tyres of the vehicles are permanently under pressure, day in and day out. Driving with underinflated or overheated tyres will lead to an increased fuel consumption and can cause premature tyre failures - a serious concern for the vehicle safety in your daily operations. As a mandatory consequence the inflation pressure and temperature should be monitored constantly. All our radial earthmoving tyres are therefore equipped with our premounted sensors. These sensors transmit data in real time to our stand alone or complete fleet monitoring solutions of your choice. Time consuming, manual tyre checks become redundant.

Your benefits





Improved productivity


















ContiPressureCheck™ Single Vehicle Monitoring


Our ContiPressureCheck[™] system provides an effective solution. A sensor inside the tyre is constantly measuring air pressure and temperature, to ensure driver safety and tyre quality. ContiPressureCheck[™] is a complete, driver focused system for single vehicles and can be integrated into third party telematics.

ContiPressureCheck[™] light is our ideal entry level solution for single vehicles by monitoring tyre pressure and temperature via the hand-held tool. **ContiPressureCheck™ Single** is our perfect solution for single vehicles by monitoring tyre pressure and temperature via a built-in display that allows the driver to have a continuous view on the tyre data.

ContiPressureCheck™ Integrated

allows OEMs and telematic providers to offer end users an easy solution for monitoring tyre pressure and temperature which will be integrated into their on-board (telematics) system.





ContiConnect™ Multiple Vehicle Solution

ContiConnect[™] takes digital tyre monitoring to the next level. Our solution conveniently connects multiple vehicles and helps fleet managers switch from inflexible manual service routines to targeted in-time maintenance. Tyre issues are immediately identified upon return to the fleet yard or in real-time with any telemetry provider.

ContiConnect[™] light is our ideal entry solution for monitoring the tyre pressure of multiple vehicles via the hand-held tool and provides the possibility to manually upload the data to the ContiConnect[™] web portal. ContiConnect[™] Yard is our solution for multiple vehicles, that return regularly to dedicated checkpoints, by monitoring tyre pressure and temperature remotely. The data is automatically uploaded to the ContiConnect[™] web portal.



ContiConnect™ Live is our optimal solution for remotely monitoring the tyre pressure and temperature of multiple vehicles regardless of their location. The data is automatically uploaded to the ContiConnect[™] web portal.

Technical Data ContiEarth™

EM-Master E3/L3

| | | | | Trans | sport | Loader | | | | | | |
|-------------|-----------|-------------|------|-------|-------|--------|-------|--------------------|----------------------------|----------------------------|-------------------------|------------|
| Article no. | Tyre size | TRA code | Туре | SR/PR | LI/SS | SR/PR | LI/SS | Rim | Overall diam. mm (inch) | Overall width mm (inch) | Tread depth mm (32") | Available* |
| 1270517 | 20.5R25 | E3/L3 | TL | 2* | 177B | 1* | 186A2 | 25x17.00/2.0 & 1.7 | 1485 (58.5) | 512 (20.2) | 37 (46/32) | available |
| 1270516 | 23.5R25 | E3/L3 | TL | 2* | 185B | 1* | 195A2 | 25x19.50/2.5 | 1605 (63.2) | 605 (23.8) | 39 (49/32) | available |
| 1270515 | 26.5R25 | E3/L3 | TL | 2* | 193B | 2* | 209A2 | 25x22.00/3.0 | 1740 (68.5) | 703 (27.7) | 41 (52/32) | available |
| 1270514 | 29.5R25 | E3/L3 | TL | 2* | 200B | 2* | 216A2 | 25x25.00/3.5 | 1843 (72.6) | 759 (29.9) | 46 (58/32) | available |

EM-Master E4/L4

| Anticlone | Turna alian | TDA | Turne | Trans SR/PR | | Loader SR/PR LI/SS | | Rim | Querell diam | Overall width | Treed doubb | Availablat |
|-------------|-------------|-------------|-------|----------------|-------|-----------------------|-------|--------------|--------------|----------------------------|-------------|------------|
| Article no. | Tyre size | TRA code | Туре | SR/PR | LI/SS | SK/PK | LI/55 | | | Overall width mm (inch) | mm (32") | Available |
| 1270508 | 23.5R25 | E4/L4 | TL | 2* | 185B | 1* | 195A2 | 25x19.50/2.5 | 1609 (63.3) | 603 (23.7) | 48 (60/32) | available |
| 1270506 | 26.5R25 | E4/L4 | TL | 2* | 193B | 2* | 209A2 | 25x22.00/3.0 | 1739 (68.5) | 697 (27.4) | 52 (66/32) | available |
| 1270468 | 29.5R25 | E4/L4 | TL | 2* | 200B | 2* | 216A2 | 25x25.00/3.5 | 1850 (72.8) | 760 (29.9) | 59 (74/32) | available |

RDT-Master

| | | | | Trans | sport | Loader | | | | | | |
|-------------|-------------|-------------|------|-------|-------|--------|-------|--------------|-------------|------------|-------------------------|------------|
| Article no. | | TRA code | Туре | SR/PR | LI/SS | SR/PR | LI/SS | | | | Tread depth mm (32") | Available* |
| 1270474 | 18.00R33 ST | E4 | TL | 2* | 191B | | | 33x13.00/2.5 | 1873 (73.7) | 518 (20.4) | 54 (68/32) | available |
| 1270475 | 21.00R33 ST | E4 | TL | 2* | 200B | - | - | 33x15.00/3.0 | 2000 (78.7) | 603 (23.7) | 58 (73/32) | available |
| 1270476 | 24.00R35 ST | E4 | TL | 2* | 209B | | | 35x17.00/3.5 | 2180 (85.8) | 670 (26.4) | 70 (88/32) | available |
| 1270481 | 18.00R33 CR | E4 | TL | 2* | 191B | - | - | 33x13.00/2.5 | 1873 (73.7) | 518 (20.4) | 54 (68/32) | available |
| 1270482 | 21.00R33 CR | E4 | TL | 2* | 200B | - | - | 33x15.00/3.0 | 2000 (78.7) | 603 (23.7) | 58 (73/32) | available |
| 1270483 | 24.00R35 CR | E4 | TL | 2* | 209B | - | - | 35x17.00/3.5 | 2180 (85.8) | 670 (26.4) | 70 (88/32) | available |

All radial tyres, EM-Master, RDT-Master and DumperMaster are delivered with sensors ex factory

PR: Ply Rating for x-ply tyres

LI: Load Index

Specifications are subject to change without notice

* For details regarding product availability, please contact your local sales representative.

SS: Speed Symbol

For further technical information, see data sheets

Technical Data ContiMine™

ScoopMaster

| | | | | Trans | port | Loa | der | | | | | |
|-------------|-----------|-------------|------|-------|-------|-------|-------|------------|----------------------------|----------------------------|-------------------------|----------------|
| Article no. | Tyre size | TRA code | Туре | SR/PR | LI/SS | SR/PR | LI/SS | Rim | Overall diam. mm (inch) | Overall width mm (inch) | Tread depth mm (32") | Available* |
| 1230067 | 12.00-20 | L5S | TT | - | - | 20 | 145A2 | 8.50V/1.3 | 1130 (44.5) | 309 (12.2) | 60 (75/32) | available |
| 1230068 | 12.00-24 | L5S | TT | | | 20 | 175A2 | 8.50V/1.3 | 1269 (50.0) | 321 (12.6) | 57 (72/32) | available |
| 1230069 | 14.00-24 | L5S | TT | - | - | 20 | 182A2 | 10.00W/1.5 | 1351 (53.2) | 373 (14.7) | 72 (92/32) | available |
| 1270459 | 17.5-25 | L5S | TL | | | 20 | 182A2 | 14.00/1.5 | 1362 (53.6) | 446 (17.6) | 69 (87/32) | available |
| 1270460 | 18.00-25 | L5S | TL | - | - | 32 | 202A2 | 13.00/2.5 | 1632 (64.3) | 509 (20.1) | 88 (111/32) | available |
| 1270443 | 20.5-25 | L5S | TL | | | 24 | 190A2 | 17.00/2.0 | 1573 (61,9) | 489 (19,25) | 79 (100/32) | available |
| 1270445 | 23.5-25 | L5S | TL | - | - | 32 | 201A2 | 19.50/2.5 | 1631 (64.2) | 593 (23.3) | 88 (111/32) | available |
| 1270518 | 26.5-25 | L5S | TL | | | 36 | 209A2 | 22.00/3.0 | 1789 (70,4) | 706 (27,8) | 95 (119/32) | in preparation |
| 1270444 | 29.5-25 | L5S | TL | - | - | 40 | 216A2 | 25.00/3.5 | 1905 (75) | 751 (29,6) | 100 (126/32) | in preparation |
| 1270456 | 29.5-29 | L5S | TL | - | - | 40 | 218A2 | 25.00/3.5 | 1983 (78.1) | 749 (29.5) | 112 (141/32) | in preparation |
| 1270457 | 35/65-33 | L5S | TL | - | - | 48 | 224A2 | 28.00/3.5 | 2020 (79.5) | 831 (32.7) | 100 (126/32) | in preparation |

DrillMaster

| | | | | Oth | ıer | | | | | |
|-------------|-----------|-------------|------|-------|-------|--------------|----------------------------|------------|-------------------------|------------|
| Article no. | Tyre size | TRA code | Туре | SR/PR | LI/SS | Rim | Overall diam. mm (inch) | | Tread depth mm (32") | Available* |
| 1230062 | 8.25-15 | L4 | TT | 24 | 162A2 | 6.50-15/1.4 | 844 (33.2) | 239 (9.4) | 25 (32/32) | available |
| 1230059 | 10.00-15 | L4 | TT | 24 | 167A2 | 15x7.5 | 902 (35.5) | 279 (11) | 25 (32/32) | available |
| 1230064 | 9.00-20 | L4 | TT | 20 | 169A2 | 20x7.0 | 996 (39.2) | 258 (10.2) | 25 (32/32) | available |
| 1270447 | 12.00-20 | L4 | TL | 28 | 185A2 | 20x8.5 | 1124 (44.3) | 318 (12.5) | 27 (29/32) | available |
| 1270449 | 12.00-24 | L4 | TL | 28 | 187A2 | 8.50-24/1.3 | 1232 (48.5) | 322 (12.7) | 29 (37/32) | available |
| 1230066 | 14.00-24 | L4 | TT | 30 | 195A2 | 24x10.00 | 1343 (52.9) | 386 (15.2) | 31 (39/32) | available |
| 1270451 | 16.00-25 | L4 | TL | 34 | 203A2 | 11.25-25/2.0 | 1489 (58.6) | 436 (17.2) | 35 (44/32) | available |

UndergroundMaster

| | | | | Other | | | | | | |
|-------------|-----------|-------------|------|-------|-------|-----------|-------------|----------------------------|-------------------------|----------------|
| Article no. | Tyre size | TRA code | Туре | SR/PR | LI/SS | Rim | | Overall width mm (inch) | Tread depth mm (32") | Available* |
| 1270470 | 32x15-15 | L3 | TL | 28 | 163A2 | 11.50 | 829 (32,6) | 306 (12) | 24 (30/32) | in preparation |
| 1270469 | 35x15-15 | L3 | TL | 32 | 167A2 | 10.50 | 896 (35.3) | 337 (13,3) | 24 (30/32) | in preparation |
| 1270466 | 38x16-15 | L3 | TL | 32 | 179A2 | 11.50 | 976 (38,4) | 350 (13,8) | 24 (30/32) | available |
| 1270467 | 14.00-20 | L3 | TL | 32 | 185A2 | 10.00 | 1220 (48) | 376 (14,8) | 29 (36/32) | available |
| 1270471 | 44x18-20 | L3 | TL | 36 | 182A2 | 15.00 | 1141 (44.9) | 443 (17,5) | 31 (39/32) | available |
| 1270472 | 50x20-20 | L3 | TL | 36 | 195A2 | 15.00 | 1234 (48,6) | 521 (20,5) | 29 (36/32) | in preparation |
| 1270473 | 17.5-25 | L3 | TL | 24 | 184A2 | 14.00-1.5 | 1358 (53.5) | 450 (17.7) | 26 (33/32) | available |

DumperMaster

| | | | | Transport | | Loader | | | | | | |
|-------------|----------|-------------|------|-----------|-------|--------|-------|-----------|-------------|----------------------------|-------------------------|------------|
| Article no. | | TRA code | Туре | SR/PR | LI/SS | SR/PR | LI/SS | Rim | | Overall width mm (inch) | Tread depth mm (32") | Available* |
| 1270453 | 26.5R25 | E4 | TL | 4* | 210A8 | - | - | 22.00/3.0 | 1769 (69.7) | 690 (27.2) | 57 (72/32) | available |
| 1270454 | 29.5R25 | E4 | TL | 4* | 217A8 | - | - | 25.00/3.5 | 1870 (73.6) | 774 (30.5) | 59 (74/32) | available |
| 1270455 | 35/65R33 | E4 | TL | 4* | 225A8 | - | - | 28.00/3.5 | 2026 (79.8) | 907 (35.7) | 64 (81/32) | available |

Continental Tyre Group Ltd Commercial Specialty Tyes 191 High Street, Yiewslet, West Drayton T. +44 (0)1895 425900 www.continental-tyres.co.uk/specialty



